

VersaDUEL 50

Description & Application: A durable multi-layer rubber floor system, featuring a dimpled base, interstitial layer, and a pre-bonded dual-layer finished layer, available in three formats: Roll, Square Edge Tiles, and Large Square Edge Tiles. Made from recycled rubber and EPDM granules, it is designed for impact reduction and injury prevention in fitness centers and high-traffic areas. It provides shock absorption, vibration damping, and noise control for various environments.

VersaDUEL flooring reduces impacts from falling/dropping objects, eases fatigue, reduces joint and muscle stress, and prevents repetitive motion injuries and discomfort from standing for long periods of time.

PHYSICAL SPECIFICATIONS

| Thickness | 2" (nom. 50mm) |
|-----------------------------|---|
| Dimensions | |
| Finished Layer [*] | 4' x 15' (1.2m x 4.6m) Roll |
| | 2' x 2' (0.6m x 0.6m) Square Edge Tiles |
| | 2' x 4' (0.6m x 1.2m) Large Square Edge Tiles |
| Interstitial Layer | 3.33' x 4' (1m x 1.2m) Sheet |
| Dimpled Layer | 4' x 25' (1.2m x 7.6m) Roll |

TECHNICAL SPECIFICATIONS

| | ASTM | |
|--------------------------------|----------|------------------------|
| Shore Hardness | D2240 | >70 (±5) |
| Compression Set | D395 | -15 to -45% @25% |
| Taber Abrasion | C501 | 0.45 |
| Abrasion Resistance | D3389 | 0.11g, 300 cycles |
| Wear Index | D3389 | 0.386 |
| Tensile Strength | D412 | >300 psi |
| Elongation At Break | D412 | >90% |
| Coefficient of Friction | D1894-95 | Wet 1.20 / Dry 1.20 |
| Density | D729 | >65 lb/ft ³ |
| Critical Radiant Flux | D395 | Class I/II |
| Tear | D624 | 88.07 lbf/in |
| Chemical Resistance | F925-02 | No Change |
| Ignition Characteristics | D2859 | Pass |

*Values for the wear-layer of the product

*Glue down the finished layer to the base layer using Pliteq FAS1 adhesive

Warranty: Pliteq Flooring warrants that VersaDUEL, when installed according to its recommended procedures and adhesives, will be free from manufacturing defects. For more information, please review the Limited Lifetime Warranty document or contact your local Pliteq representative.



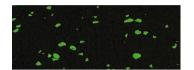




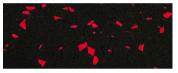


VersaDUEL 50


STANDARD COLOR OPTIONS



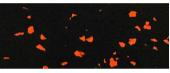
1710 GAMETIME GREEN



1714 REBOUND RED



1711 WILDCARD WHITE




1715 OVERTIME ORANGE



1712 STERLING SILVER



1716 COACH CORK



1713 BREAKAWAY BLUE



1717 BOLD BLACK

PREMIUM COLOR OPTIONS



1701 MULCH



Additional Colors available, MOQ may apply.

1704 GRANITE



1705 CONCRETE

1702 SANDSTONE



1703 OBSIDIAN



1706 MARBLE





